## CL Series cable ladders and accessories

all dimensions in inches unless otherwise noted [all dimensions in brackets are in millimeters]



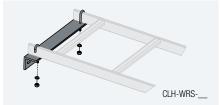
Pair of ladder wall clamps shall be Middle Atlantic Products model # CLH-RWC. Hardware kit shall be of all steel construction with black zinc coating.



Pair of ladder end support hardware shall be Middle Atlantic Products model # CLH-RES. Hardware kit shall be of all steel construction with zinc coating.



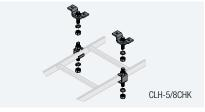
Pack of ten plastic cable spools shall be Middle Atlantic Products model # CLH-SPOOL-10. Cable spools shall be black plastic.



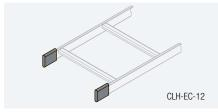
Ladder wall support shall be Middle Atlantic Products model # CLH-WRS- \_\_(refer to chart.) Hardware kit shall be of all steel construction with black powder coat finish. Shall also be available in a contractor pack of six pieces, model # CLH-WRS-6.



Ladder center support brackets shall be Middle Atlantic Products model # CLB-CSB- \_\_(refer to chart.) Hardware kit shall be of all steel construction with black powder coat finish.



Set of slotted ladder support hardware with ceiling hang kit shall be Middle Atlantic Products model # CLH-5/8CHK. Hardware kit shall be of all steel construction with black zinc coating.



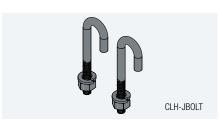
Pack of six pairs of ladder end caps shall be Middle Atlantic Products model # CLH-EC-12. End caps shall be black rubber. Classified by UL in the US and Canada.



Adjustable 5/8" threaded rod shall be Middle Atlantic Products model # CLH-5/8ROD-12-4 (four 12" long pieces), CLH-5/8ROD-6 (one 6' length)



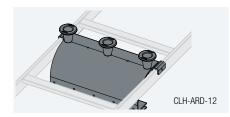
Cable ladder bonding kit shall be Middle Atlantic Products model # CL-GK. Classified by UL in the US and Canada.



Pair of J-Bolts shall be Middle Atlantic Products model # CLH-JBOLT



Adjustable rung shall be Middle Atlantic Products model # CLH-AR\_\_\_\_ (12", 18", 24")



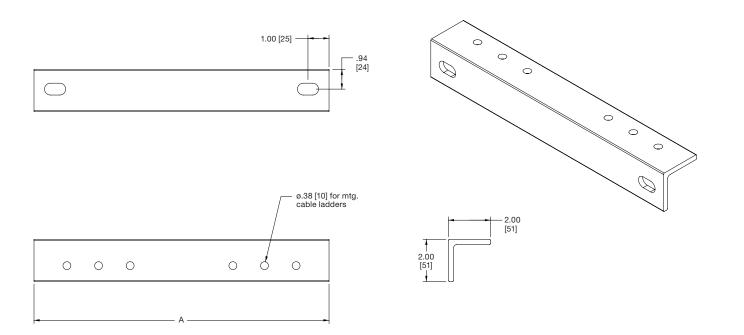
Adjustable rung drop shall be Middle Atlantic Products model # CLH-ARD-\_\_\_ (12", 18", 24")



middleatlantic.com | middleatlantic.ca



all dimensions in inches unless otherwise noted [all dimensions in brackets are in millimeters]



Part #	A Length	Qty of Mounting Holes	can be used on the following ladder widths
CLH-WRS	14.00 [356]	2	12"
CLH-WRS-W6-W12	14.00 [356]	6	6",9", 12"
CLH-WRS-W18-W24	26.00 [356]	6	15", 18", 24"



what great systems are built on.™

A brand of **Liegrand**