


Ultra-Flat Articulating Arm-Dual Stud

For 30" to 65" LED TVs






AU65WP20



Model	TV Sizes	Max Mounting Pattern (WxH)	Load Rating
AU65WP20	30"-65"	600x400mm	80lb



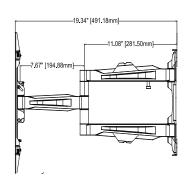




Dual stud adapter for added security and perfect placement

3 Attachment points and a built in level

25.59" [650.00mm] 23.62" [600.00mm] 19.69" [500.00mm] 11.81" [300.00mm] 7.87" [200.00mm]





Installation

Comes pre-assembled for quick and easy installation. Features a built in level, decorative screw head covers and an easily adjustable tilt mechanism.

Installation Surfaces

Installs on single wood stud or masonry surfaces as well as metal studs (HT3 toggle bolt pack required).

Tilt

Pre-tensioned smooth functioning tilt mechanism allows +15° of adjustment without the need to continuously readjust a tension knob or screw.

VESA Compatible Universal Design

Compatible with all VESA patterns to 600x400mm. Maximum universal mounting pattern 600x400mm.

Construction

Fabricated from high-grade aluminum and cold rolled steel with durable epoxy powder coat finish. Includes a complete array of high-grade fasterners, in a pre-sorted hardware pack for easy selection.

1009