

STAINLESS STEEL SEQUESTR™ EXTERNAL DISCONNECT ENCLOSURE. TYPE 4X



INDUSTRY STANDARDS

UL 508A Listed; Type 3R, 4, 4X, 12; File No. E61997 cUL Listed per CSA C22.2 No. 94; Type 4, 4X, 12; File No. E61997

NEMA/EEMAC Type 3R, 4, 4X, 12 CSA File No. 42186: Type 3R, 4, 4X, 12 IEC 60529, IP66

APPLICATION

Retrofit disconnect enclosures to isolate incoming power and help mitigate arc flash occurrences by moving the disconnect switch to the SEQUESTR™ Enclosure. Power is passed-through to the main enclosure.

FEATURES

- Interlocks with doors of main control cabinet when the disconnect switch is powered ON
- Maintains UL Type 4X rating
 Provision for pass-through power into the main cabinet—blank plate for customer modification
- Preferred disconnect cutout
- Quarter-turn screwdriver slot and 3-point latch

Standard Product

Catalog Number	AxBxC in.	AxBxC mm
AXD18SS	34.45 x 14.00 x 18.12	875 x 356 x 460
AXD20SS	34.45 x 14.00 x 20.12	875 x 356 x 511
AXD24SS	34.45 x 14.00 x 24.12	875 x 356 x 613

Optional Terminal Plates

Catalog Number	For
ATBP3060	30 and 60 amp switches
ATPB100	100 amp switches
ATPB200	200 amp switches

Optional Replacement Conductive Panel

Catalog	Panel Size (in.)	Panel Size (mm)	Description
A31P12G	31.00 x 12.16	787 x 309	16 gauge

• Hidden hinges

- Bonding provision on door
- Conductive back panel included ٠
- · Installation hardware and templates included

SPECIFICATIONS

• 14 gauge 304 steel

- Continuously welded and ground seams all around
- · Hinged on right side


FINISH

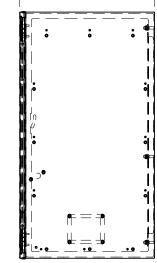
- Smooth #4 brushed finish
- Included back panel has conductive finish

ACCESSORIES

See also Accessories. Industrial Corrosion Inhibitors Touch-Up Paint

BULLETIN: A70DS





 \cap

87923295

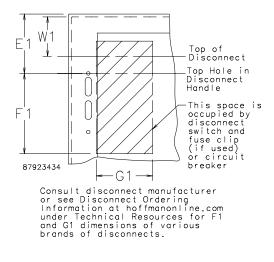


DISCONNECT MOUNTING SPACE

Disconnects are located by dimension E1. Wiring space W1 is available when disconnect is installed in the enclosure. See the Hoffman Specifier's Guide Technical Information chapter for E1 Spacing by Enclosure Height for various disconnect switch manufacturers.

Refer to **National Electrical Code® 2008** article 430.10(B) for wiring space required for line side conductors to be connected to disconnect. **Verify your application to determine if wiring space is adequate.**

Consult Space Occupied by Disconnect drawing to determine whether the disconnect device you are using will fit the enclosure size you have selected.



STAINLESS STEEL SEQUESTR™ PREFERRED-CUTOUT OVERVIEW



APPLICATION

The SEQUESTR™ enclosures have the standard preferred cutout on the left-hand flange. They accept left-hand 1494V Allen-Bradley variable-depth devices, up to 200A, and left-hand Class 9422 Square D variable-depth devices, up to 200A.

SEQUESTR cutouts are designed to house the following: **Allen-Bradley** Bulletin 1494V DSX left-hand disconnect switches with flange-mount variable depth operating mechanisms and Bulletin 1494V flange-mount variable-depth operating mechanisms for circuit breakers.

These enclosures will NOT accept Allen-Bradley Bulletin 1494F disconnect devices or Bulletin 1494D circuit breaker operators.

Schneider Square D[®] Class 9422 disconnect switches with flangemount left-hand variable-depth operating mechanisms and Class 9422 flange-mount left-hand variable-depth operating mechanisms for circuit breakers.

These enclosures will NOT accept Square D Class 9422 bracketmounted disconnect devices, Class 9422TGI or TG2 devices.

ORDERING

Disconnect switch (or circuit breakers), operating handle and operating mechanism are not furnished with enclosure. Consult the Hoffman Specifier's Guide Technical Information chapter for wire bend information and hoffmanonline.com for disconnect manufacturer information. Consult drawings to match the disconnect device you are using with the correct enclosure size.

A complete assembly consists of:

- 1. An enclosure
- 2. Door interlock brackets
- 3. 3-point door latching system
- 4. Instructions to locate and install disconnect
- 5. Grounding hardware kit
- 6. Conductive panel in SEQUESTR External Disconnect Enclosure