

M12-Splitters/T-Connectors

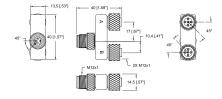
ASBS 2 M12-S2326 | ASBS 2 M12-S2325



M12 Male to 2xM12 Female

Splitter/T-connector, two way, 4-poles with one M12 male connector and two M12 female connectors.

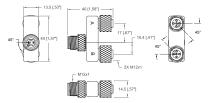
ASBS 2 M12-S2326



M12 Male to 2xM12 Female


Splitter/T-connector, two way, 5-poles with one M12 male connector and two M12 female connectors.

ASBS 2 M12-S2325



Pin Assignments

| Face Views | | |
|------------------|---|--|
| ASBS 2 M12-S2326 | Α | В |
| | 3 0 0 0 0 0 0 0 0 0 0 0 0 0 0 0 0 0 0 0 | |
| ASBS 2 M12-S2325 | А | В |
| 4 1 5 2 | 3 0 0 0 0 0 0 0 0 0 0 0 0 0 0 0 0 0 0 0 | $ \begin{array}{c} 3 \\ \circ \\ \circ \\ 2 \\ 5 \end{array} $ |



ASBS 2 M12-S2325





M12-Splitters/T-Connectors ASBS 2 M12-S2326 | ASBS 2 M12-S2325

Technical Data

Environmental

| Degree of protection | IP 67 / NEMA 6P |
|-----------------------------|-------------------------------|
| Operating temperature range | -15°C (+5°F) / +90°C (+194°F) |

Mechanical

| Molded body | PUR, black |
|--------------|--------------------------------|
| Insert | PUR, black |
| Contact | Brass, gold over nickel plated |
| Coupling nut | Brass, nickel-plated |
| 0-ring | FKM |
| | |

Electrical

Contact resistance Current rating Voltage rating

 $\leq 5 \text{ m}\Omega$ 4 A 250 V

| Part Number | Pins | Characteristics |
|------------------|------|-----------------|
| ASBS 2 M12-S2326 | 4 | |
| ASBS 2 M12-S2325 | 5 | |

Splitters and Adapters