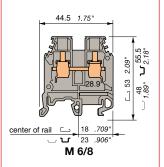
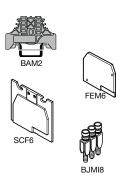
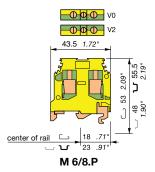


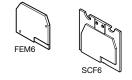
Feed through and ground terminal blocks

Screw clamp, L L DIN 1-3









Characteristics	IEC NFC DIN	UL	CSA		
Wire size	Solid	0.5 - 10	22-8 AWG		
mm² / AWG	Stranded	0.5 - 6	22-8 AWG	24-8 AWG	
Voltage	V	800	600	600	
Current	A	41	50	55	
Short circuit current (M 6/8.PI)	A/s	720A/1s			
Rated wire size	mm ² / AWG	6 mm ²	8 AWG	8 AWG	
Wire stripping length	mm / inches	12 mm / .47"			
Recommended torque	Nm / Ib.in	0.8-1 Nm / 7.1-8.9 lb.in			

Selection

Selection						
Description		Ţ	уре		Order P/N	Packaging
Standard block grey			M 6/8		0115 118.11	50
Standard block blue			M 6/8.N		0125 118.13	50
Standard block yellow	rd block yellow 🛛 M		M 6/8		0105 004.22	50
Standard block orange			M 6/8		0105 118.20	50
Standard block beige V0			M 6/8 V0		0195 118.12	50
Standard block blue V0			M 6/8.N.V	0	0199 003.27	50
Standard block black			M 6/8		0400 185.20	50
Standard block red			M 6/8		0400 186.21	50
Standard block white			M 6/8		0400 187.22	50
Standard block green			M 6/8		0105 128.22	50
Ground block yellow boo	iy/					
green marking (without ra	il contact)		M 6/8.N.V	0	0199.003.27	50
		_				
End stop		_	BAM2	9.9 mm	0206 351.16	50
End section			FEM6	2.8 mm	0118 368.16	20
			FEM6	2.8 mm	0128 368.10	20
	5		FEM6	2.8 mm	0103 126.16	20
	,		FEM6	2.8 mm	0103 062.21	20
			FEM6	2.8 mm	0103 125.15	20
			FEM6	2.8 mm	0103 312.20	20
			FEM6V0	2.8 mm	0198 368.17	20
			FEM6V0	2.8 mm	0199 302.07	20
	yellow V0		FEM6V0	2.8 mm	0199 305.02	20
			FEM6	2.8 mm	0107 005.25	20
Separator end section	black					 20 20
Separator end section Assembled jumper bar	black	•	FEM6	2.8 mm	0107 005.25	
	black grey	•	FEM6 SCF6	2.8 mm 3 mm	0107 005.25 0118 707.03	20
Assembled jumper bar	black grey 2 poles	•	FEM6 SCF6 BJMI8	2.8 mm 3 mm 41 A	0107 005.25 0118 707.03 0176 669.16	20 10
Assembled jumper bar	black grey 2 poles 3 poles	•	FEM6 SCF6 BJMI8 BJMI8	2.8 mm 3 mm 41 A 41 A	0107 005.25 0118 707.03 0176 669.16 0176 670.13	20 10 10

M 6/8.P - 6 mm² ground block with rail contact - 8 mm .315" spacing

Characteristics		IEC NFC DIN	UL	CSA
Wire size	Solid	0.5 - 10	22-8 AWG	24-8 AWG
mm² / AWG	Stranded	0.5 - 6	22-8 AWG	24-6 AWG
Short circuit current	A/s	720A/1s		
Rated wire size	mm ² / AWG	6 mm ²	8 AWG	8 AWG
Wire stripping length	mm / inches	12 mm / .47"		
Recommended torque	Nm / Ib. in	0.8-1 Nm / 7.1-8.9 lb.in		

Selection

Description		Туре	Order P/N	Packaging	
Ground block V2 green/yellow Mounting on rail DIN 3 without screw : Ground block V2 green/yellow		M 6/8.P	0165 114.17	50	
		D 6/8.P	0165 830.21	50	
Accessories					
End section	yellow 🛛	FEM6 2.8 mm	0103 062.21	20	
	yellow V0 🛛	FEM6 V02.8 mm	0199 305.02	20	
Separator end section	grey	SCF6 3 mm	0118 707.03	20	

4