

EMERGENCY PHONE MOUNTS

ETP-SML – Lighted Surface Mount Accessory

Description

Talk-A-Phone's ETP-SML Lighted Surface Mount Accessory is designed to surface mount any Talk-A-Phone flush mount emergency phone indoors or outdoors and to identify the location of an emergency phone with lettering on both sides. Additionally, the unit gives your help point location higher visibility with translucent emergency sign that is illuminated at all times. The Emergency Phone faceplate is also illuminated at all times for clear visibility during the night. The unit is constructed of durable stainless steel with a weather-protective hood.

Talk-A-Phone's ETP-SML Lighted Surface Mount Accessory is often used at university and college campuses, parking facilities, shopping malls, medical centers, industrial campuses and transit facilities.

Features

- Durable housing with weather-protective hood is suitable for mounting an emergency phone outdoors on a wall or a pole
- · Translucent "EMERGENCY" sign is illuminated at all times
- · Emergency Phone faceplate is illuminated at all times by an LED Panel Light
- · Vandal-resistant stainless steel construction
- A variety of signage, graphics and color choices are available

Specifications

Dimensions (W x D x H): 10.3 x 8.5 top [7.0 bottom] x 15.8 in.

(262 x 216 top [178 bottom] x 400 mm)

Weight: 18 lbs. (8.2 kg)

Construction: 16GA (.0625 in.) brushed stainless steel

Colors: Brushed stainless steel is standard. Available painted in custom colors.

Signage: 0.75 in. high reflective red "EMERGENCY" lettering with wide-angle

visibility is standard. Available as "ASSISTANCE", "INFORMATION", or

custom lettering, colors and graphics.

Lighting: LED Panel Light: Ultra bright LEDs, 50,000 hour lifetime

Power: LED Panel Light: 2.7 watts max, 12-120VAC/DC

Mounting: Mounts to a wall or straps to a pole or a kiosk

Compliance: CSA Certified to UL Standard 60950

Warranty: 2-year warranty



Options

ETP-SML Configuration	Emergency Phone Options	Alternative Surface Mounts
Analog Connectivity	ETP-400 Series Phone	ETP-SM is a standard Surface Mount with no hood or lighting. ETP-SMB Surface Mount includes a door and extra room for handset phones. ETP-SMH Hooded Surface Mount includes a weather-protective hood.
IP Connectivity	VOIP-500 Series Phone	ETP-SMD Double Surface Mount includes a second opening for a directory or other device. ETP-SMCR Card Reader Surface Mount includes an adapter to magnetically isolate a card reader or other device. ETP-SMW is a Surface Mount with extra room for wireless and switched power applications.

Accessories

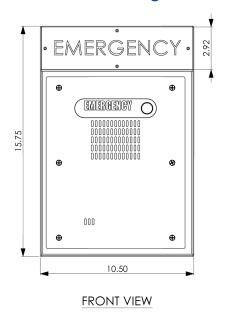
Strapping Tool:

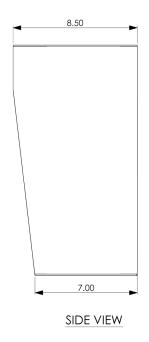
Pole Mounting Kit:

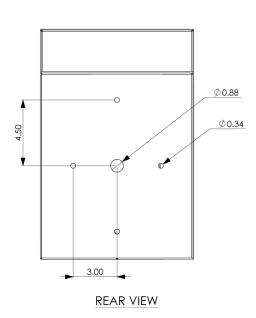
Order **ETP-PMKT** Pole Mounting Kit for strapping ETP-SML to a pole. Order **ETP-PMKT-TOOL** Strapping Tool for use with **ETP-PMKT** Pole

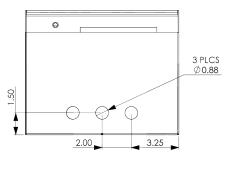
Mounting Kit.

Dimensional Diagram









BOTTOM VIEW

All dimensions are in inches and are provided for reference only.

Rev. 10/26/11