

DS938Z and ZX938Z Series Panoramic PIR Detectors



- ► Motion Analyzer II processing
- **▶** Motion Monitor
- Self-test supervision systems
- ► Changeable mirrors
- ▶ 360° x 18 m (60 ft) diameter pattern
- > 2.5 m to 6 m (8 ft to 18 ft) mounting height

These ceiling mount, 18 m (60 ft) panoramic PIR
Detectors use Motion Analyzer II processing to reduce
false alarms. The series consists of the:

- DS938Z Panoramic Detector
- ZX938Z Panoramic Detector with POPIT Several unique self-test features, including Motion Monitor, provide coverage integrity. Field replaceable mirrored optics allow them to be mounted on ceilings from 2.5 m to 6 m (8 ft to 18 ft) in height.

Functions

Motion Analyzer II Processing

Motion Analyzer II uses multiple thresholds and timing windows to analyze timing, amplitude, duration, and polarity of signals to make an alarm decision. It will not alarm on extreme levels of thermal and illumination disturbances caused by heaters and air conditioners, hot and cold drafts, sunlight, lightning, and moving headlights. Provides three sensitivity settings.

PIR Supervision

PIR supervision provides trouble output in the event that PIR circuitry fails.

Motion Monitor

Switch-selectable four or thirty day Motion Monitor supervision timers provide the detector with the ability to verify that there is a clear view of the protection area and that it has not been blocked.

Test Features

Three externally visible high output alarm LEDs visible from any angle, flash to indicate trouble condition. Internal noise voltage test pins provide precise pattern location and background disturbance evaluation using a standard analog meter.

Certifications and Approvals

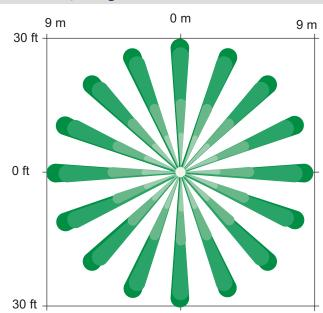
Region	Certificat	tion
Europe	CE	2004/108/EC EMC Directive (EMC); 2006/95/EC Low-Voltage Directive (LVD) [DS938Z][DS938Z-FRA]
USA	UL	DS938Z: ANSR: Intrusion Detection Units (UL639)
		ZX938Z: ANSR: Intrusion Detection Units (UL639)
China	CCC	DS938Z: 2002031901000002
		DS938Z-CHI: 2004031901000036
Sweden	INTYG	DS938Z only: 04-683

These detectors have also been designed to meet the requirements of:

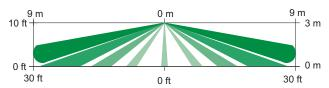
Europe DS938Z complies with EN50131-1, Grade 2

France AFNOR NF, A2P

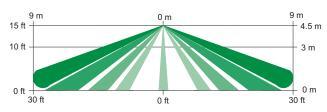
Installation/Configuration Notes



Top View 360° x 18 m (60 ft) diameter



AR8-13 Side View 360° x 18 m (60 ft) diameter



AR13-18 Side View 360° x 18 m (60 ft) diameter

Technical Specifications

Enclosure Design

Material:	High impact ABS plastic enclosure
Dimensions:	8.4 cm x 13.3 cm (3.3 in. x 5.25 in.)

Environmental Considerations

Operating Temperature:	-29°C to +49°C (-20°F to +120°F) For UL Listed Applications, 0°C to + 49°C (+32°F to +120°F)
Radio Frequency Interference (RFI) Immunity:	No alarm or setup on critical frequencies in the range from 26 MHz to 950 MHz at 50 V/ m.
DS938Z:	Complies with Environmental Class II (EN50130-5)

Mounting

Height (recommended):	2.5 m to 6 m (8 ft to 18 ft)
Location:	Mounts directly to ceiling or to standard octagonal electrical box.
Internal Pointability:	Coverage is adjustable ±10° horizontally, +2° to -18° vertically.

Outputs (DS models)

Alarm:	Form C reed relay at 3.0 W, 125 mA at 28 VDC for resistive loads
Tamper:	Normally-closed. Contacts rated at 28 VDC, 125 mA maximum.

Outputs (ZX model)

Alarm:	Signal through POPEX data bus.
Tamper:	Signal through POPEX data bus. Signaled as missing.
Trouble:	Signal through POPEX data bus.

Power Requirements (DS models)

Current:	18 mA at 12 VDC
Voltage:	6 VDC to 15 VDC

Power Requirements (ZX model)

Current:	< 0.5 mA nominal, 2 mA in alarm with LED enabled
Voltage:	Power comes from two-wire POPEX bus.

Note: Do not leave Walk Test LEDs enabled.

Ordering Information	
DS938Z Panoramic Detector Provides Motion Analyzer II processing, movable mirrors, and 360° x 18 m (60 ft) diameter coverage.	DS938Z
DS938Z-FRA Panoramic Detector For use in France. Provides Motion Analyzer II processing, movable mirrors, and 360° x 18 m (60 ft) diameter coverage.	DS938Z-FRA
ZX938Z Panoramic Detector Provides an internal POPIT, Motion Analyzer II processing, movable mirrors, and 360° x 18 m (60 ft) diameter coverage.	ZX938Z
Accessories	
AR13-18-3 Optical Module Designed for 4 m (13 ft) to 6 m (18 ft) mounting height. Shipped in packages of three.	AR13-18-3
TC6000 Test Cord Test cord for connecting a compatible detector's test pins to a voltmeter. It is 4.6 m (15 ft) long.	TC6000

Americas:
Bosch Security Systems, Inc.
130 Perinton Parkway
Fairport, New York, 14450, USA
Phone: +1 800 289 0096
Fax: +1 585 223 9180
security,sales@us.bosch.com
www.boschsecurity.us

Europe, Middle East, Africa: Bosch Security Systems B.V. P.O. Box 80002 5600 JB Eindhoven, The Netherlands Phone: + 31 40 2577 284 Fax: +31 40 2577 330 emea.securitysystems@bosch.com www.boschsecurity.com

Asia-Pacific:
Robert Bosch (SEA) Pte Ltd, Security Systems
11 Bishan Street 21
Singapore 573943
Phone: +65 6571 2808
Fax: +65 6571 2699
apr.securitysystems@bosch.com
www.boschsecurity.asia